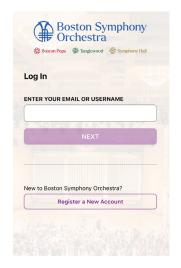
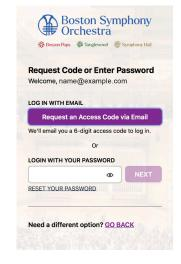
How to Access Your Mobile Tickets

1 Scan this QR code with your phone camera

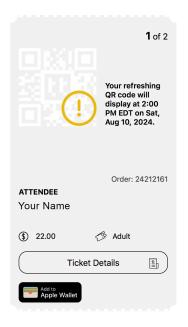


Enter your email address, then request an access code or enter your password.

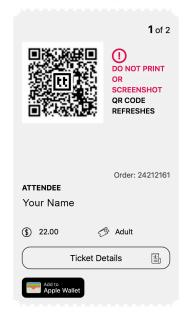




2 Once you select your ticket, it will look like this:



3 Present your ticket to be scanned by a gate attendant



The QR code will become visible a few hours before gates open for each performance. It will look like this.

Quick Troubleshooting Tips:

- To view your mobile tickets, open a browser (ex. Safari, Google Chrome).
- If you are unsure of your login information, please contact customerservice@bso.org or call 888-266-1200 (Monday-Friday 10am-4pm, Saturday 12:30pm-4:30pm) or 413-637-5180 (if close to performance time).
- If you have previously logged in and things don't look as expected, refresh the page.
- The QR code is dynamic and continuously refreshes. Please DO NOT take a screenshot of your ticket or print it out. A screenshot or print out will not scan.

